

Gas Market Code for the Tyrol and Vorarlberg Market Areas

Chapter 3

Schedules

Gas Market Rules September 2017

applies from 6.00 hrs on 1 February 2018

This document contains a non-binding English version of a text. It is provided for the reader's convenience only and in no way constitutes a legally binding document. E-Control assumes no liability or responsibility whatsoever for the accuracy, correctness or completeness of the text in this document or any parts thereof.

September 2017 1/39



Table of contents

	INTRODUCTION			
2	BASIC F	REQUIREMENTS FOR THE EXCHANGE OF MESSAGES	6	
	2.1	General procedure for the exchange of messages	6	
	2.2	Transmission of data	6	
	2.3	Use of EIC codes	7	
	2.4	Format standard EDIG@S	7	
	2.5	Format standard KISS-A	7	
	2.5.1	Requirements for the information sheet	7	
	2.5.2	Requirements for the data sheet	8	
	2.5.3	Requirements for filling in the forms	9	
	2.5.4	Requirements for e-mail messages	10	
	2.5.5	Time references, change between summer time and winter time	10	
	2.5.6	Revisions of KISS-A messages by the system operator	11	
3	SCHED	ULES	12	
	3.1	Overview of BRP nomination and schedule messages	13	
	3.2	EDIG@S NOMINT	13	
	3.2.1	Use in the scheduling and renomination processes	13	
	3.2.2	NOMINT application specifications	13	
	3.3	KISS-A nomination notification	15	
	3.3.1	Use in the nomination and scheduling processes	15	
	3.3.2	KISS-A application specifications for nomination notifications	15	
4	SCHED	ULE CONFIRMATIONS	17	
	4.1	Overview of nomination confirmation notifications	17	
	4.2	EDIG@S NOMRES	18	
	4.2.1	Use in the nomination and renomination processes	18	
	4.2.2	NOMRES application specifications	18	
	4.3	KISS-A confirmation notification	19	
	4.3.1	Use in the nomination and scheduling processes	20	
	4.3.2	KISS-A application specifications for confirmation notifications	20	
5	ALLOCA	ATION MESSAGES	23	
	5.1	Overview of allocation messages	23	
	5.2	EDIG@S ALOCAT	23	
	5.2.1	Use in the nomination and renomination processes	23	
	5.2.2	ALOCAT application specifications	23	



	5.3	KISS-A allocation message	25
	5.3.1	Use in the scheduling and renomination processes	25
	5.3.2	KISS-A ALOCAT application specifications	25
6	INFORM	ATION ON BG IMBALANCES	27
	6.1	Overview of settlement messages from the viewpoint of the BRP	27
	6.2	Explanation of direction indications in the IMBNOT	27
	6.3	EDIG@S IMBNOT	28
	6.3.1	Use in the settlement process	28
	6.3.2	IMBNOT application specifications	28
	6.4 I	KISS-A IMBNOT	30
	6.4.1	Use in the settlement process	30
	6.4.2	KISS-A IMBNOT application specifications	31
7	ACKNOV	VLEDGEMENT MESSAGE	33
	7.1	EDIG@S APERAK	33
	7.1.1	Use of acknowledgement messages	33
	7.1.2	APERAK application specification	33
	7.2	KISS-A DATA_QUIT	34
	7.2.1	Use of acknowledgement messages	34
8	ANNEX		35
	8.1	KISS-A examples	35
	8.1.1	Example: Schedule submission with the DAM	35
	8.1.2	Example: Schedule submission with the BIO	36
	8.1.3	Example: ALOCAT by the DAM	37
	8.1.4	Example: IMBNOT (imbalance notice)	38
	8.2	List of abbreviations	39



1 Introduction

The following description of data exchanges is an excerpt of the **data exchanges of balance responsible parties (BRPs) relevant to balancing and capacity** with the corresponding system roles in the Tyrol and Vorarlberg market areas as defined in chapter 2 of the gas market code. Following the introduction of the entry/exit system in the Tyrol and Vorarlberg market areas (T&V MAs), BRPs inject or withdraw gas in each balance group (BG) by means of schedules at distribution level.¹

For that purpose, four categories of data exchange are of relevance:

Schedules (section 3):

The BRP informs the respective system operator of the intended injection into or withdrawal from its system.

Confirmations of schedules (section 4):

The respective system operators establish for each BG the confirmable injections and withdrawals in a validation and matching process, and inform the BRP of the result by means of a schedule confirmation.

Allocation information (section 5):

The respective system operators send the BRP once daily on D+1 the BG allocations that result from the confirmed schedule messages.

Information on imbalances (section 6):

Following that, the distribution area manager (DAM) nets the confirmed nominations that the corresponding balance groups (BG-G) made for transfer into the T&V MAs at the virtual trading point in the adjacent upstream NCG MA with the confirmed schedules in the T&V MAs. It informs the relevant BRPs of any imbalances.

In addition, the BRP receives feedback, where appropriate by means of an **acknowledgement message (section 7)**, from the system operator regarding problems that occurred when the message was processed.

For points without an operational balancing agreement (OBA) (i.e. connections of consumers and biogas facilities), it is the clearing and settlement agent (CSA) that determines deviations between the confirmed schedules and the metered or calculated withdrawals and injections. It receives the required information from the distribution system operators (DSOs) (meter readings, SLP consumptions) and from the distribution area manager (DAM) (confirmed schedules); the corresponding information on the financial settlement of imbalance charges in the BGs is submitted to the BRP by the CSA during the 1st and 2nd clearings (see GTC CSA or the corresponding chapters of the market code).

٠

¹ Data exchange in respect of nominations in the adjacent upstream market area Net Connect Germany (NCG MA) is not part of this chapter of the gas market code.



In line with section 34(2) *Gas-Marktmodell-Verordnung* (Gas Market Model Ordinance) 2012 as most recently amended, the contract parties may agree to exchange information through a webbased platform.




2 Basic requirements for the exchange of messages

2.1 General procedure for the exchange of messages

All quantities in the described messages must be given in energy units (kWh or kWh/h).

Directions always refer to the viewpoint of the BG.

Please note that the description of the data exchange between system operators and MAM is not part of this chapter of the gas market code.



2.2 Transmission of data

Data transmission must comply with the times and deadlines defined in chapter 2 of the gas market code for the T&V MAs.

The following technical interfaces can be used for handling the exchange of messages in consultation with the system operators from 1 February 2018:

SMTP (e-mail)

AS/4

sFTP

The specific requirements for establishing and testing such channels are available in the latest valid connection templates on the websites of the respective system operators.



2.3 Use of EIC codes

If in this document or in examples reference is made to EIC codes, such reference always refers to the "long version". Using the "alias" ("display name") is not foreseen in the exchange of messages.

Pursuant to the coding scheme, two types of EIC codes are to be distinguished:

x code: identification code of partners/undertakings

y code: identification code of balance groups or balancing sub-accounts

Further information on the structure, issuance and use of EIC codes is available on the website of the MAM for the eastern market area (http://www.gasconnect.at/en/Market-Area-Manager) and on the website of ENTSO-E (www.eiccodes.eu).

2.4 Format standard EDIG@S

For EDIG@S messages, EDIG@S version 4.0 is applied; the application specification is based on the corresponding message implementation guidelines (MIG). The documentation is available at http://www.edigas.org/version-4/.

The structure of EDIG@S messages must comply with XML syntax. For XML syntax examples, please contact the respective system operator.

2.5 Format standard KISS-A

Please note that the current version of the market code still includes an alternative message format (KISS-A). This ceases to be applicable at 6.00 hrs on 1 April 2019.

All KISS-A files must be provided as a Microsoft Excel file type (*.xls or *.xlsx); processing is guaranteed up to Microsoft Excel 2010 Version 14.

The aim of the current KISS-A specification is to come as close as possible to the EDIG@S specifications and, at the same time, to keep the efforts necessary to change existing systems to a minimum.

2.5.1 Requirements for the information sheet

In the "INFO" spreadsheet, the sender must enter general information on the nomination/schedule:

- In cell A1, the name of the spreadsheet ("INFO") is to be entered. The name in cell A1 must start with a capital letter, the other letters can be in upper or lower case.
- Cell C1 gives the date of the gas day to which the nomination/schedule applies. Dates must always be given in the following format: two digits each for the day and month, and four digits for the year, separated by points (DD.MM.YYYY; German notation).
- The e-mail address of the sending BRP is to be entered in cell C3, the name of the processing person at the BRP in cell C4, the telephone number of the processing person at the BRP in cell C5 (optionally the fax number in cell C6) and the EIC code of the BRP in cell C7.



	Α	В	С
1	INFO	Gas Day	27.01.2013
2			
3		E-Mail-Adress	Musterfirma@bgv.at
4		Contact	Max Mustermann
5		Phone Number	+43 000 123 456 78
6		Fax Number	+43 000 123 456 79
7		EIC-Code Balance Responsible Party	25X-BGV1D

2.5.2 Requirements for the data sheet

The following provides general information on the structure of the data sheet of a KISS-A form. The KISS-A application specifications, sections 3 to 5, contain further details.

The columns A and B of a KISS-A data sheet are predetermined areas. The sender must not make any changes to the predetermined text. The columns to the right are **data columns**. Nominations or schedule values must be entered in these columns, in compliance with the requirements of section 2.5.3.

A data column consists of four areas:

- The first area, identical with row 1, is the **date area**. The date of the gas day specified in this area must be identical in every data column and must be given in the format DD.MM.YYYY.
- Below the date area is the **address area**. The parameters in these eight rows (rows 2 to 9) are used to specify whom a nomination / a schedule / a message is addressed to (see KISS-A application specifications in sections 3 to 5).
- Below the address area follows a five-row **comment area** (rows 10 to 14). The sender can make additional entries here. Also identifiers (e.g. status) agreed on with the respective system operator may be entered here.
- From row 18, the comment area is followed by the **value area** of the data column. Here, the schedule values for the respective gas day, i.e. the 24 hour values, are entered. For special requirements on clock change days, see section 2.5.5.

Note: the rows containing the daily total just serve for information purposes and are not processed by the recipient of the nomination/schedule.



	Α	В	C	D
1	NOMINT	DTM (date)	15.08.2013	15.08.2013
2	S.	TS (priority)		
3	NAD (interi	nal shipper)		
4		C (location)		
5		nal shipper)		
6		(reference)		
7	QTY	(direction)		
8		Version		
9		ES-Revision		
10		Comments		
11				
12				
13				
	-11	1.100		
15	checksum	kWh	24	24
16				
17	FROM	TO	kWh	kWh
18	06:00	07:00	1	1
19	07:00	08:00	1	1

2.5.3 Requirements for filling in the forms

When filling in the data columns of the KISS-A forms, certain requirements must be complied with in order to allow automated data processing. These include:

- a) One form per gas day: the BRP must submit one complete KISS-A form per gas day.
- b) Text entries must not contain umlauts.
- c) The data area must be filled in from the left to the right without any empty columns because the first empty column is a criterion for discontinuing the process, i.e. automated processing will stop there.
- d) The direction is not defined by a sign, but by the direction identifier (e.g. Z02 or Z03) in the field "QTY (direction)" (row 7). As one direction must be chosen for an entire time series, in some cases two time series must be submitted.
- e) The smallest energy unit that can be handled in the exchange of messages is 1 kWh; decimal places are not permitted.
- f) The value area of a data column may not include any empty cells. The values must always be ≥ 0: empty cells in the value area leave room for interpretation (does this mean that the value is zero or that the previous value continues?), which is why only positive values equal to or greater than zero are permitted in this area.
- g) Formulae and macros must be removed before sending: formulae in the forms, in particular formulae connecting several sheets or files, can hamper automatic processing. The same applies to macros because they pose a risk of spreading viruses.
- h) Version numbers in a data column must be assigned on the basis of a uniform convention. The following applies: the version number starts from 1 every day and must be contained in every data column and in the file name. With every change (and only then), the version number in the file name is incremented by 1, and the changed data columns are marked with this new number. As a rule, assigning the version number is the responsibility of the BRP. If the latter wishes to change a transaction already notified, it must change the ver-



sion number in line with the described convention; if the version number is not changed, the system operator interprets the transaction as unchanged.

Requirements for filling in the forms

Version numbering

- The version number starts from 1 every day.
- · It must be contained in every data column and in the file name.
- With every change, the version number in the file name is incremented by
 1 and the changed or new data columns are marked with this new number.
- Example:

	Version number			
	File	Transaction A	Transaction B	Transaction C
First message	01	4	1	n/a
Transaction B changes	02	1	2	n/a
Transaction A changes	03	3	2	n/a
New transaction C	04	3	2	4

- i) The information contained in a KISS-A form may not be reduced in scope in case a transaction is changed or cancelled. This means that if, for example, a transaction in a column has been submitted for a gas day and the transaction is later cancelled, the relevant column may not simply be deleted for that day but must be zeroed out and kept until the end of the gas day in question.
- j) The two rows containing the daily total (rows 15 and 42) are for information only (requirement (g) applies). The values relevant to all nomination, matching and balancing processes are always the hour values.

2.5.4 Requirements for e-mail messages

For KISS-A forms submitted by e-mail, internet mail with the SMTP protocol is used. E-mails are to be authenticated and optionally encrypted in consultation with the respective system operator and by means of S/MIME. Any certificates required for the respective data e-mail address must be applied for. After installation of the certificates in the e-mail clients, an exchange of the public keys by sending an authenticated e-mail is required in order to enable encryption or electronic signature.

The subject line of each e-mail message must contain an unambiguous identification, which is described in more detail in the respective chapter.

2.5.5 Time references, change between summer time and winter time

Time references in KISS-A are always references to CET (Central European Time) or CEST (Central European Summer Time).

Change from CEST→CET: the clocks are changed from winter to summer time on the last Sunday in March of each year; this means the clocks are put forward from 02:00 a.m. to 03:00 a.m. on the Sunday morning. In the KISS-A form, this "missing" hour, i.e. the time from 02:00 a.m. to



03:00 a.m., is filled with the value "0". On that day, the value area in the data columns still contains 24 hour values so that a standard KISS-A form can be used:

	Α	В	С
33	21:00	22:00	1
34	22:00	23:00	1
35	23:00	00:00	1
36	00:00	01:00	1
37	01:00	02:00	1
38	02:00	03:00	0
39	03:00	04:00	1
40	04:00	05:00	1
41	05:00	06:00	1
42		TOTAL	23

Change from CEST→CET: the clocks are changed from summer to winter time on the last Sunday in October of each year; this means the clocks are put back again from 03:00 a.m. to 02:00 a.m. on the Sunday morning, i.e. an additional hour is inserted. For the gas day on which summer time is changed to winter time, a dedicated KISS-A form, with 25 rows in the value area, must be used as this day has 25 hours and 25 hour values must be submitted. The additional hour is inserted in the night between 02:00 a.m. and 03:00 a.m. so that this hour exists twice. To distinguish between these two, the start of the additional hour is marked "A" and the end of the additional hour is marked "B" (... 01:00 - 2A:00, 2A:00 - 2B:00, 2B:00 - 03:00, 03:00 - 04:00, ...):

	Α	В	С
33	21:00	22:00	1
34	22:00	23:00	1
35	23:00	00:00	1
36	00:00	01:00	1
37	01:00	2A:00	1
38	2A:00	2B:00	1
39	2B:00	03:00	1
40	03:00	04:00	1
41	04:00	05:00	1
42	05:00	06:00	1
43		TOTAL	25

2.5.6 Revisions of KISS-A messages by the system operator

Revisions of a version of a KISS-A nomination notification are marked in row 9.

If a nomination/schedule is confirmed unchanged by the system operator, this corresponds to a revision number of 0.

If the system operator changes the values (imposes a restriction), it increases the revision number for that column. As soon as the BRP increases the version number of the data column, the revision number is reset.



3 Schedules

By way of schedules, the BRP notifies gas volumes to system operators at grid points that are subject to nomination.

System operators use the schedules to check whether sufficient capacity has been booked for the gas volumes scheduled. For the distribution area manager in the T&V MAs, the schedules in the distribution area represent the information required for managing the market area and for meeting the distribution area manager's information obligations.

Edig@s-XML through AS4 is the default data format. Please note that the current version of the market code still includes an alternative message format (KISS-A). This ceases to be applicable at 6.00 hrs on 1 April 2019.

The following cases are provided for:

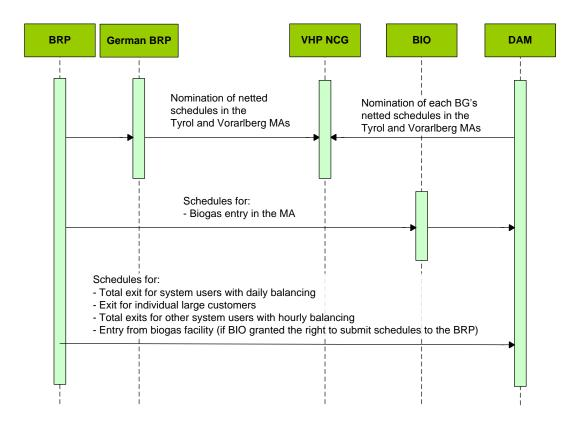
NOMINATION/SCHEDULE MESSAGE BY	RECIPIENT	FORMATS
Total exit for system users with daily	DAM	EDIG@S (NOMINT)
balancing		KISS-A (nomination notification)
Exit for large individual consumers and	DAM	EDIG@S (NOMINT)
total exit for other system users with hourly balancing		KISS-A (nomination notification)
Entry at biogas points	PSO	EDIG@S (NOMINT)
		KISS-A (nomination notification)

Notes:

"Other system users with hourly balancing" means the total of all consumers with load meters ≤ 50 MW in the hourly balancing regime.



3.1 Overview of BRP nomination and schedule messages



Please note that nomination messages sent to the NCG VTP are not part of this chapter of the gas market code.

3.2 EDIG@S NOMINT

3.2.1 Use in the scheduling and renomination processes

NOMINT is applied pursuant chapter 2 of the gas market code for the T&V MAs and EDIG@S (http://www.edigas.org/).

For detailed application information, please contact the relevant system operator.

3.2.2 NOMINT application specifications

The application specification is based on EDIG@S MIG 4.0, downloadable at http://www.edigas.org/version-4/. The segments are implemented according to the "Information Model Structure" or "XML structure" of the MIG.

Specific extensions of the code qualifiers for the Tyrol and Vorarlberg market areas are listed in the following table (compiled from an EDIF@CT point of view, because segment descriptions and relations are better readable in this format).



SEGMENT	CONTENT	USE IN THE T&V MAS	Additional code qualifiers for the T&V MAs
Header			
UNH	Beginning of message	Pursuant to MIG	Pursuant to MIG
BGM	Message type identification	Pursuant to MIG	Pursuant to MIG
DTM	Time and validity identification	Pursuant to MIG	Pursuant to MIG
SG 1 RFF	Display of contract references in the LIN segment	Pursuant to MIG	Pursuant to requirements by system operators
SG 2 NAD	Sender and recipient identification	Pursuant to MIG	Pursuant to MIG
SG 29 LIN	Position number identification	Pursuant to MIG	Pursuant to MIG
UNS	Information on message separation	Pursuant to MIG	Pursuant to MIG
UNT	End of message	Pursuant to MIG	Pursuant to MIG
Position number	(details of data)		
SG 29 LIN → IMD	Gas category identification	Pursuant to MIG	Pursuant to MIG
SG 29 LIN → MEA	Gas quality identification	Pursuant to MIG	Pursuant to MIG
SG 29 LIN → DTM	Description of the LIN position	Pursuant to MIG	Pursuant to MIG
SG 29 LIN → SG 34 RFF	Contract reference	Pursuant to MIG	Pursuant to requirements by system operators
SG 29 LIN → SG 38 LOC	Location identification	Pursuant to MIG	Location names pursuant to the requirements of system operators
SG 29 LIN → SG38 LOC → DTM	Time and validity identification	Pursuant to MIG	Pursuant to MIG
SG 29 LIN → SG38 LOC → SG39 QTY	Quantity identification	Pursuant to MIG	Restriction: For each line item, only either entry volumes or exit volumes can be specified. Only hourly nominations are permitted.
SG 29 LIN → SG38 LOC → SG39 QTY → STS	Status identification of the quantities	Not used	The functionality of this segment is not supported.
SG 29 LIN → SG41 NAD	BG identifier	Pursuant to MIG	Pursuant to MIG



3.3 KISS-A nomination notification

Please note that the current version of the market code still includes an alternative message format (KISS-A). This ceases to be applicable at 6.00 hrs on 1 April 2019.

3.3.1 Use in the nomination and scheduling processes

The KISS-A nomination notification is applied pursuant to chapter 2 of the gas market code for the T&V MAs.

For detailed application information, please contact the relevant system operator.

The subject line of a nomination notification is composed as follows:

SYNTAX	DATA[blank][gas day]_[search criterion]_[VV]		
EXAMPLE DATA 20130127_BRP-code_AGGM_MA_TYROL_0			
ELEMENT DESCRIPTION			
[gas day]	Gas day to which the nomination or schedule applies in the format [YYYYMMDD]		
[search criterion]	Sequence of signs agreed on by the BRP and the system operator to clearly attribute the message; as a rule contains the BRP code and an acronym of the system operator		
[VV]	Version number, two digits (with zero in front where applicable)		

This name convention must also be used in the file name of the KISS-A form in an e-mail attachment, but the "DATA[blank]" sequence can be omitted.

3.3.2 KISS-A application specifications for nomination notifications

Cell A1 (type of message): NOMINT

R...row of the KISS-A file

R	Column B	Description	COLUMNS FROM C, IF SENT TO		
K	COLUMN B	DESCRIPTION	DAM	BIO	
1	DTM (date)	Gas day	Gas day pursuant to date specification	Gas day pursuant to date specification	
2	STS (priority)	Order of priority - the functionality of this segment is not supported	No value 30G 31G	No value30G31G	
3	NAD (internal shipper, ZSH)	BG in the T&V MAs	EIC code of balance group	EIC code of balance group	



	0		COLUMNS FROM C, IF SENT TO		
R	Column B	DESCRIPTION	DAM	ВЮ	
4	LOC (location)	Location	 Aggregation point EIC code: System users with daily balancing Other system users with hourly balancing Large consumer metering point 	ZSO code (e.g. entry point)	
5	NAD (external shipper, ZES)	Counterpart code	EIC code of corresponding BG in the NCG MA	EIC code of balance group	
6	RFF (reference)	Code row	empty	emptyProduct identifier	
7	QTY (direction)	Direction	■ Z02 ■ Z03	■ Z02	
8	- (version)	Version	Ascending starting with 1	Ascending starting with 1	
9	-	NOMRES revision number	empty	empty	
10- 14	-	Comment field (reserved)	empty	empty	
15	- (kWh/d)	Daily volume	Positive integer value	Positive integer value	
16	-	(reserved)	empty	empty	
17	QTY (measurement unit)	Unit	kWh	kWh	
18- 41	QTY (quantity)	Hourly volume in kWh/h	Positive integer values	Positive integer values	
42	- (total kWh/d)	Daily volume	Positive integer value	Positive integer value	

Notes:

For the change between summer and winter time, the last row changes accordingly. The aggregation metering points in the market area are virtual locations that solely serve to process the corresponding time series.



4 Schedule confirmations

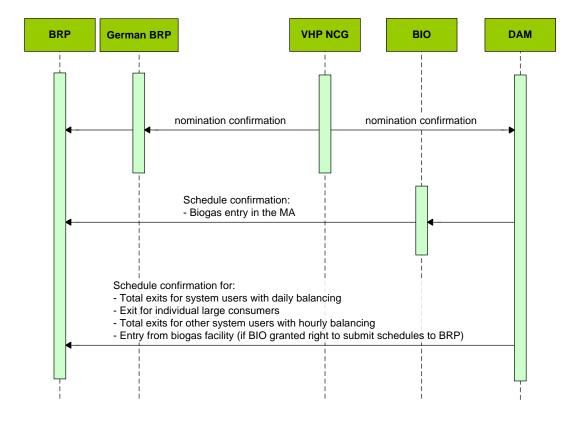
Schedule confirmations serve for system roles to inform BRPs of the gas volume that can actually be handled as compared to the gas volumes notified at their grid points that are subject to nomination. For the schedule confirmation, the system operator uses the format last used by the BRP.

Edig@s-XML through AS4 is the default data format. Please note that the current version of the market code still includes an alternative message format (KISS-A). This ceases to be applicable at 6.00 hrs on 1 April 2019.

By analogy to schedules, the following cases are provided for:

CONFIRMATION BY	SENDER	FORMATS
Total exit for system users with daily bal-	DAM	EDIG@S (NOMRES)
ancing		KISS-A (confirmation notification)
Exit for large individual consumers and	DAM	EDIG@S (NOMRES)
total exit for other system users with hourly balancing		KISS-A (confirmation notification)
Entry at biogas points	BIO	EDIG@S (NOMRES)
		KISS-A (confirmation notification)

4.1 Overview of nomination confirmation notifications





Please note that nomination confirmations sent by the NCG VTP are not part of this chapter of the gas market code.

4.2 EDIG@S NOMRES

4.2.1 Use in the nomination and renomination processes

NOMRES is applied pursuant chapter 2 of the gas market code for the T&V MAs and EDIG@S (http://www.edigas.org/).

For detailed application information, please contact the relevant system operator.

4.2.2 NOMRES application specifications

The application specification is based on EDIG@S MIG 4.0, downloadable at http://www.edigas.org/version-4/. The segments are implemented according to the "Information Model Structure" or "XML structure" of the MIG.

Specific extensions of the code qualifiers for the Tyrol and Vorarlberg market areas are listed in the following table (compiled from an EDIF@CT point of view, because segment descriptions and relations are better readable in this format).

SEGMENT	CONTENT	USE IN THE T&V MAS	ADDITIONAL CODE QUALIFIERS FOR THE T&V MAS				
Header	Header						
UNH	Beginning of message	Pursuant to MIG	Pursuant to MIG				
BGM	Message type identification	Pursuant to MIG	Pursuant to MIG				
DTM	Time and validity identification	Pursuant to MIG	Pursuant to MIG				
SG 1 RFF	Display of contract references in the LIN segment	Pursuant to MIG	Pursuant to requirements by system operators				
SG 3 NAD	Sender and recipient identification	Pursuant to MIG	Pursuant to MIG				
SG 27 LIN	Position number identification	Pursuant to MIG	Pursuant to MIG				
UNS	Information on message separation	Pursuant to MIG	Pursuant to MIG				
UNT	End of message	Pursuant to MIG	Pursuant to MIG				
Position number	Position number (details of data)						
SG 29 LIN → IMD	Gas category identification	Pursuant to MIG	Pursuant to MIG				
SG 29 LIN → MEA	Gas quality identification	Pursuant to MIG	Pursuant to MIG				



SEGMENT	Content	USE IN THE T&V MAS	ADDITIONAL CODE QUALIFIERS FOR THE T&V MAS
SG 29 LIN → DTM	Description of the LIN position	Pursuant to MIG	Pursuant to MIG
SG 29 LIN → SG 34 RFF	Contract reference	Pursuant to MIG	Pursuant to requirements by system operators
SG 29 LIN → SG 38 LOC	Location identification	Pursuant to MIG	Location names pursuant to the requirements of system operators
SG 29 LIN → SG38 LOC → DTM	Time and validity identification	Pursuant to MIG	Pursuant to MIG
SG 29 LIN → SG38 LOC → SG39 QTY	Quantity identification	Pursuant to MIG	Restriction: For each line item, only either entry volumes or exit volumes can be specified. Only hourly nominations are permitted.
SG 29 LIN → SG38 LOC → SG39 QTY → STS	Status identification of the quantities	Not used	The functionality of this segment is not supported.
SG 29 LIN → SG41 NAD	BG identifier	Pursuant to MIG	Pursuant to MIG

4.3 KISS-A confirmation notification

Please note that the current version of the market code still includes an alternative message format (KISS-A). This ceases to be applicable at 6.00 hrs on 1 April 2019.



4.3.1 Use in the nomination and scheduling processes

The KISS-A confirmation notice is applied pursuant to chapter 2 of the gas market code for the T&V MAs.

The system operator can combine confirmation of several schedules in one confirmation notification.

The subject line of a confirmation notification is composed as follows:

SYNTAX	DATA[blank][gas day]_[search criterion]_[VV] _NOMRES
EXAMPLE	DATA 20130127_BRP-code_AGGM_MA_TYROL_04_NOMRES
ELEMENT	DESCRIPTION
[gas day]	Gas day to which the nomination or schedule applies in the format [YYYYMMDD]
[search criterion]	Sequence of signs agreed on by the BRP and the system operator to clearly attribute the message; as a rule contains the BRP code and an acronym of the system operator
[VV]	Version number, two digits (with zero in front where applicable)

4.3.2 KISS-A application specifications for confirmation notifications

Cell A1 (type of message): NOMRES

R...row of the KISS-A file

R	Column B	DESCRIPTION	COLUMNS FROM C	COLUMNS FROM C, IF USED BY	
K	COLUMN B	DESCRIPTION	DAM		ВЮ
1	DTM (date)	Gas day	Gas day pursuant to date specification		Gas day pursu- ant to date speci- fication
2	STS (priority)	Order of priority - the functional- ity of this seg- ment is not supported	No value30G31G		No value30G31G
3	NAD (internal ship- per, ZSH)	BG in the T&V MAs	EIC code of balance group		EIC code of balance group



R	Column B	DESCRIPTION	COLUMNS FROM C, IF USED BY		
N.	COLUMN B	DESCRIPTION	DAM	ВЮ	
4	LOC (location)	Location	 Aggregation point EIC code: System users with daily balancing Other system users with hourly balancing Large consumer metering point 	ZSO code (e.g. entry point)	
5	NAD (external ship- per, ZES)	Counterpart code	EIC code of corresponding BG in the NCG MA	EIC code of balance group	
6	RFF (reference)	Code row	■ empty	emptyProduct identifier	
7	QTY (direction)	Direction	■ Z02 ■ Z03	■ Z02	
8	- (version)	Version	Ascending starting with 1	Ascending start- ing with 1	
9	-	NOMRES revision number	Revision number starting with 0	Revision number starting with 0	
10 - 14	-	Comment field (reserved)	empty	empty	
15	- (kWh/d)	Daily volume	Positive integer value	Positive integer value	
16	-	(reserved)	empty	empty	
17	QTY (measurement unit)	Unit	kWh	kWh	
18 - 41	QTY (quantity)	Hourly volume in kWh/h	Positive integer values	Positive integer values	
42	- (total kWh/d)	Daily volume	Positive integer value	Positive integer value	

Notes:

For the change between summer and winter time, the last row changes accordingly.



The aggregation metering points in the market area are virtual locations that solely serve to process the corresponding time series.



5 Allocation messages

Pursuant to chapter 2 of the gas market code for the T&V MAs, on D+1 the BRP receives the values allocated by the respective system operator as information in addition to the confirmed schedules.

Edig@s-XML through AS4 is the default data format. Please note that the current version of the market code still includes an alternative message format (KISS-A). This ceases to be applicable at 6.00 hrs on 1 April 2019.

The following cases are provided for:

INFORMATION CONTENT	SENDER	FORMATS
Allocated schedules for biogas, total of consumers with daily balancing, total of consumers with hourly balancing	DAM	EDIG@S (ALOCAT) KISS-A (ALOCAT)

5.1 Overview of allocation messages



5.2 EDIG@S ALOCAT

5.2.1 Use in the nomination and renomination processes

ALOCAT is applied pursuant chapter 2 of the gas market code for the T&V MAs and EDIG@S (http://www.edigas.org/).

For detailed application information, please contact the relevant system operator.

5.2.2 ALOCAT application specifications

The application specification is based on EDIG@S MIG 4.0, downloadable at http://www.edigas.org/version-4/. The segments are implemented according to the "Information Model Structure" or "XML structure" of the MIG.

Specific extensions of the code qualifiers for the Tyrol and Vorarlberg market areas are listed in the following table (compiled from an EDIF@CT point of view, because segment descriptions and relations are better readable in this format).



SEGMENT	CONTENT	USE IN THE T&V MAS	ADDITIONAL CODE QUALIFIERS FOR THE T&V MAS			
Header	Header					
UNH	Beginning of message	Pursuant to MIG	Pursuant to MIG			
BGM	Message type identification	Pursuant to MIG	Pursuant to MIG			
SG DTM	Time and validity identification	Pursuant to MIG	Pursuant to MIG			
SG 1 RFF	Contract reference	Pursuant to MIG	Special requirements set by system operators:			
			DAM, to distinguish between allocation messages and SLP forecasts			
SG 3 NAD	Sender and recipient identification	Pursuant to MIG	Pursuant to MIG			
SG 27 LIN	Position number identification	Pursuant to MIG	Pursuant to MIG			
UNS	Information on message separation	Pursuant to MIG	Pursuant to MIG			
UNT	End of message	Pursuant to MIG	Pursuant to MIG			
Position number	(details of data)					
LIN→MEA	Gas quality identification	Pursuant to MIG	Pursuant to MIG			
LIN→ DTM	Description of the LIN position	Pursuant to MIG	Pursuant to MIG			
LIN→SG 32 RFF	Contract reference	Pursuant to MIG	If applicable, special requirements set by system operators			
LIN→SG 36 LOC	Location identification	Pursuant to MIG	Special requirements for location names: DAM: pursuant to the schedules for biogas and system users with daily balancing submitted by the BRP; EIC code aggregation point for system users with hourly balancing			
LIN→SG36→D TM	Time and validity identification	Pursuant to MIG	Pursuant to MIG			
LIN→SG37 QTY	Quantity identification	Pursuant to MIG	Requirements deviating from the MIG: For each line item, only either entry volumes or exit volumes can be specified. Only hourly volumes are permitted			
LIN→SG37→S TS	Status identification of the quantities	Reserved	Reserved for internal communication between system operators			
LIN→SG39 NAD	BG identifier	Pursuant to MIG	Pursuant to MIG			



5.3 KISS-A allocation message

Please note that the current version of the market code still includes an alternative message format (KISS-A). This ceases to be applicable at 6.00 hrs on 1 April 2019.

5.3.1 Use in the scheduling and renomination processes

The KISS-A ALOCAT is applied pursuant to chapter 2 of the gas market code for the T&V MAs. The subject line is composed as follows:

SYNTAX	DATA[blank][gas day]_[search criterion]_[VV] _ALOCAT	
EXAMPLE	DATA 20130127_BRP-code_AGGM_MA_TYROL_04_ALOCAT	
ELEMENT	DESCRIPTION	
[gas day]	Gas day to which the nomination or schedule applies in the format [YYYYMMDD]	
[search criteri- on]	Sequence of signs agreed on by the BRP and the system operator to clearly attribute the message; as a rule contains the BRP code and an acronym of the system operator	
[VV]	Version number, two digits (with zero in front where applicable)	

5.3.2 KISS-A ALOCAT application specifications

Cell A1 (type of message): ALOCAT

R...row of the KISS-A file

R	Column B	DESCRIPTION	COLUMNS FROM C, IF USED BY
K	COLUMN B	DESCRIPTION	DAM
1	DTM (date)	Gas day	Gas day pursuant to date specification
2	-	-	-
3	NAD (internal ship- per, ZSH)	BG in the eastern MA	EIC code of balance group
4	LOC (location)	Location	Location EIC code: Location biogas(pool) Location "point of system user with daily balancing" Location "point of system user with hourly balancing"
5	-	-	-



R	Column B	DESCRIPTION	COLUMNS FROM C, IF USED BY		
ĸ	COLUMN B	DESCRIPTION		DAM	
6	RFF (contract reference)	Code row		 In allocation messages: empty In SLP forecasts: "SLP_Forecast" 	•
7	QTY (direction)	Direction	•	Z02Z03	•
8	- (version)	Version		Ascending starting with 1	
9	-	-		-	
10- 14	-	Comment field (reserved)		empty	
15	- (kWh/d)	Daily volume		Positive integer value	
16	-	(reserved)		empty	
17	QTY (measurement unit)	Unit		kWh	
18- 41	QTY (quantity)	Hourly volume in kWh/h		Positive integer values	
42	- (total kWh/d)	Daily volume		Positive integer value	

Notes: For the change between summer and winter time, the last row changes accordingly.



6 Information on BG imbalances

The DAM informs the BRPs about:

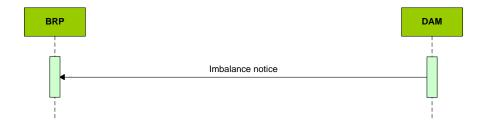
hourly imbalances, based on the allocated nominations of the corresponding BG at the VTP in the adjacent upstream NCG MA and the allocated schedules in the T&V MAs

Edig@s-XML through AS4 is the default data format. Please note that the current version of the market code still includes an alternative message format (KISS-A). This ceases to be applicable at 6.00 hrs on 1 April 2019.

The following messages are provided for:

MESSAGE	SENDER	FORMATS
Imbalance notice (hourly imbalance, hourly injection and hourly withdrawal of the BG)	DAM	EDIG@S (IMBNOT) KISS-A (imbalance notice)

6.1 Overview of settlement messages from the viewpoint of the BRP



6.2 Explanation of direction indications in the IMBNOT

The direction is indicated from the BRP / BG point of view, i.e.

- ZPD \rightarrow Debit \rightarrow BRP debit towards DAM \rightarrow BG short
- ZPE \rightarrow Credit \rightarrow BRP claim from DAM \rightarrow BG long



6.3 EDIG@S IMBNOT

6.3.1 Use in the settlement process

IMBNOT is applied by the DAM pursuant chapter 2 of the gas market code for the T&V MAs and EDIG@S (http://www.edigas.org/).

DESCRIPTION	INFORMATION CONTAINED	DISTINCTION
IMBNOT (imbalance notice)	Based on allocated nominations (one LIN segment each): hourly imbalance (BG long, ZPE) hourly imbalance (BG short, ZPD) hourly injection (total, ZPE) hourly withdrawal (total,	BGM MessageType: 14G (imbalance notification) RFF (SG32): code from list of codes (IMBALANCE_LONG, IMBALANCE_SHORT, ENTRY, EXIT) hourly values in line items (QuantityInformation by way of SG36-SG37)
	ZPD)	

Notes on XML implementation:

Imbalance notice: only contains QuantityInformation.

6.3.2 IMBNOT application specifications

The application specification is based on EDIG@S MIG 4.0, downloadable at http://www.edigas.org/version-4/. The segments are implemented according to the "Information Model Structure" or "XML structure" of the MIG.

Specific extensions of the code qualifiers for the Tyrol and Vorarlberg market areas are listed in the following table (compiled from an EDIF@CT point of view, because segment descriptions and relations are better readable in this format).

SEGMENT	CONTENT	USE IN THE T&V MAS	ADDITIONAL CODE QUALIFIERS FOR THE T&V MAS
Header			
UNH	Beginning of message	Pursuant to MIG	Pursuant to MIG
BGM	Message type identification	Pursuant to MIG	Pursuant to MIG
DTM	Time and validity identification	Pursuant to MIG	Pursuant to MIG
SG 1 RFF	Contract reference	Pursuant to MIG	Pursuant to MIG
SG 3 NAD	Sender and recipient identification	Pursuant to MIG	Pursuant to MIG
SG 27 LIN	Position number identification	Pursuant to MIG	Pursuant to MIG



SEGMENT	CONTENT	USE IN THE T&V MAS	ADDITIONAL CODE QUALIFIERS FOR THE T&V MAS
UNS	Information on message separation	Pursuant to MIG	Pursuant to MIG
UNT	End of message	Pursuant to MIG	Pursuant to MIG
Position number	(details of data)		
SG 27 LIN → SG31 PRI	Price information	Not used	Pursuant to MIG
SG 27 LIN → SG31 PRI → CUX	Price information	Not used	Pursuant to MIG
SG 27 LIN → SG31 PRI → DTM	Price information	Not used	Pursuant to MIG
SG 27 LIN	Contract reference	Pursuant to MIG	Pursuant to MIG
→ SG32 RFF			IMBALANCE_LONG (hourly imbalance, BG long, ZPE)
			IMBALANCE_SHORT (hourly imbalance, BG short, ZPD)
			ENTRY (hourly injection, total, ZPE)
			EXIT (hourly withdrawal, total, ZPD)
SG 27 LIN → SG36 LOC	Location identification	Pursuant to MIG	EIC-Code MA T&V [1]
SG 27 LIN → SG36 → DTM	Time and validity identification	Pursuant to MIG	Pursuant to MIG
SG 27 LIN → SG36 → SG37 QTY	Quantity identification	Pursuant to MIG	Pursuant to MIG
SG 27 LIN → SG39 NAD	BG identifier	Pursuant to MIG	Pursuant to MIG
SG 27 LIN → SG39 NAD → SG40 RFF	Category identifier	Pursuant to MIG	Pursuant to MIG
SG 27 LIN → SG39 NAD → SG43 QTY	Quantity identification	Pursuant to MIG	Pursuant to MIG
SG 27 LIN → SG39 NAD → SG43 QTY → STS	Status identification of the quantity	Pursuant to MIG	Pursuant to MIG



SEGMENT	CONTENT	USE IN THE T&V MAS	ADDITIONAL CODE QUALIFIERS FOR THE T&V MAS
SG 27 LIN → SG39 NAD → SG43 QTY → DTM	Time and validity identification	Pursuant to MIG	Pursuant to MIG

^[1] Imbalances can only be calculated as totals for the T&V MAs. The element "location" therefore refers to a virtual aggregation point that includes both market areas.

6.4 KISS-A IMBNOT

Please note that the current version of the market code still includes an alternative message format (KISS-A). This ceases to be applicable at 6.00 hrs on 1 April 2019.

6.4.1 Use in the settlement process

The KISS-A IMBNOT is applied by the MAM pursuant to chapter 2 of the gas market code for the T&V MAs.

DESCRIPTION	INFORMATION CONTAINED	DISTINCTION
IMBNOT (imbalance no- tice)	Based on allocated nominations (one column each): hourly imbalance (BG long) hourly imbalance (BG short) hourly injection (total) hourly withdrawal (total)	Cell A1: IMBNOT_IN Header information: • STS (SG43)=empty • RFF (SG32)=code from list of codes (IMBALANCE_LONG, IMBALANCE_SHORT, ENTRY, EXIT)

The subject line of an IMBNOT message is composed as follows:

SYNTAX	DATA[blank][gas day]_[search criterion]_[VV] _IMBNOT_[case]	
EXAMPLE	DATA 20130127_BRP-code_AGGM_02_IMBNOT_IN	
ELEMENT	DESCRIPTION	
[gas day]	Gas day to which the nomination or schedule applies in the format [YYYYMMDD]	
[search criterion]	Contains the BRP code and the acronym of the DAM	
[VV]	Version number, two digits (where applicable, with zero in front)	
[case]	IN (see above)	



6.4.2 KISS-A IMBNOT application specifications

The IMBNOT is applied pursuant to chapter 2 of the gas market code for the T&V MAs.

R...row of the KISS-A file

	Course B	Decomposition	COLUMNS FROM C, FOR CASE		
R	Column B	DESCRIPTION	IMBALANCE NOTICE		
1	DTM (date)	Gas day	Gas day pursuant to date specification		
2	STS (reconciliation status)		empty		
3	NAD (internal ship- per, ZSH)	BG in the eastern MA	EIC code of bal- ance group		
4	LOC (location)	Location	EIC code MA T&V [1]		
5	-	(reserved)	empty		
6	RFF (reference)	Code row	IMBALANCE_ LONGIMBALANCE_ SHORTENTRYEXIT		
7	QTY (direction)	Direction	■ ZPD ■ ZPE		
8	- (version)	Version	Ascending starting with 1		
9	-	(reserved)	empty		
10 - 14	-	Comment field (reserved)	empty		
15	- (kWh/d)	Daily volume	Positive integer value		
16	-	(reserved)	empty		
17	QTY (measurement unit)	Unit	kWh		
18 - 41	QTY (quantity)	Hourly volume or contract volume in kWh/h	Positive integer values		



R COLUMN E	Column B	DESCRIPTION	Columns from C, for case			
ix .	COLUMN B	DESCRIPTION	IMBALANCE NOTICE			
42	- (total kWh/d)	Daily volume	Positive value	integer		

Note: For the change between summer and winter time, the last row changes accordingly.

[1] Imbalances can only be calculated as totals for the T&V MAs. The element "location" therefore refers to a virtual aggregation point that includes both market areas.



7 Acknowledgement message

For schedule messages, an acknowledgement message is provided. The acknowledgement message includes two types of validations:

Syntax validation

Semantic validation

Immediately after receipt of the message, the system operator generates and provides the acknowledgement message. The system operator itself does not receive/process any acknowledgement reports.

7.1 EDIG@S APERAK

7.1.1 Use of acknowledgement messages

For NOMINT, an acknowledgement message is implemented in the following manner:

Syntax validation: for this validation, no separate acknowledgement message is required. In the case of a syntax error, no acknowledgement message is sent.

Semantic validation: a semantic validation is carried out only if the syntax validation is positive. After completion of the semantic validation, the BRP receives an APERAK message from the system operator.

The BRP can enquire with the system operator whether sending an acknowledgement message by the system operator can be omitted.

7.1.2 APERAK application specification

The application specification is based on EDIG@S MIG 4.0, downloadable at http://www.edigas.org/version-4/. The segments are implemented according to the "Information Model Structure" or "XML structure" of the MIG.

Specific extensions of the code qualifiers for the Tyrol and Vorarlberg market areas are listed in the following table (compiled from an EDIF@CT point of view, because segment descriptions and relations are better readable in this format). For detailed application information, please contact the relevant system operator.

SEGMENT	CONTENT	USE IN THE T&V MAS	ADDITIONAL CODE QUALIFIERS FOR THE T&V MAS
Header			
UNH	Beginning of message	Pursuant to MIG	Pursuant to MIG
BGM	Message type identification	Pursuant to MIG	Pursuant to MIG
DTM	Time identification	Pursuant to MIG	Pursuant to MIG
SG 2 RFF	Reference to the original message	Pursuant to MIG	Pursuant to MIG



SEGMENT	CONTENT	USE IN THE T&V MAS	ADDITIONAL CODE QUALIFIERS FOR THE T&V MAS
SG 2 RFF → DTM	Time reference of the original message	Pursuant to MIG	Pursuant to MIG
SG 3 NAD	Reference to the sender and recipient identifiers of the original message	Pursuant to MIG	Pursuant to MIG
SG 4 ERC	Error code	Pursuant to MIG	Pursuant to MIG
SG 4 ERC → FTX	Error description (free text)	Pursuant to MIG	Pursuant to MIG
UNT	End of message	Pursuant to MIG	Pursuant to MIG

7.2 KISS-A DATA_QUIT

Please note that the current version of the market code still includes an alternative message format (KISS-A). This ceases to be applicable at 6.00 hrs on 1 April 2019.

7.2.1 Use of acknowledgement messages

For the KISS-A nomination notification, an acknowledgement message is implemented in the following manner: in every case, the sender of a KISS-A nomination notification (s. section 3.3) receives a DATA_QUIT message from the recipient as an acknowledgement of receipt. If there is no acknowledgement of receipt, the sender must deem the message not received by the recipient. If an error is detected in a validation step upon receipt of a message, a description of the error is provided in the DATA_QUIT message.

The subject line of a DATA_QUIT message is composed as follows:

SYNTAX	DATA_QUIT[blank][XX]-OK[blank][YY]-NOK[blank][reference]
EXAMPLE	DATA_QUIT 15-OK 2-NOK DATA 20130127_BRP-code_AGGM_MA_TYROL_04
ELEMENT	DESCRIPTION
[XX]	Number of "OK" values reported
[YY]	Number of "NOK" (not OK) values reported
[refer- ence]	Subject line of the message to which the acknowledgement applies (attribution of the DATA_QUIT message)

The logic of calculating the number of reported "OK" and "NOK" values and the descriptions of errors are defined by the respective system operator.



8 Annex

8.1 KISS-A examples

Before they can be used, the examples must be adjusted to the specific details of the intended transport process (e.g. the number of data columns, EIC codes, contract references, direction, version etc.).

If you have any questions, please contact the relevant system operator.

8.1.1 Example: Schedule submission with the DAM

This example corresponds to scheduling the consumption of several (where applicable) consumers in the daily and hourly balancing system and one large consumer.

NOMINT DTM (date)		15.08.2013	15.08.2013	15.08.2013
STS (priority)				
NAD (internal shipper)			[EIC-Code BG]	[EIC-Code BG]
			[EIC-Code Aggregationspunkt SSB]	[Locationcode Großabnehmer]
•	nal shipper)	[BKV-Code MG NCG]	[BKV-Code MG NCG]	[BKV-Code MG NCG]
	(reference) Y (direction)	Z03	Z03	Z03
QI	Version	1	203 1	1
NOMR	ES-Revision	'	'	' ' ' ' ' ' ' ' ' ' ' ' ' ' ' ' ' ' '
Homit	Comments			
checksum	kWh	0.1	0000	1000
Checksum	KVVII	24	3600	1200
EDOM	то	Id Affe	LAND	L10/b
FROM	TO	kWh	kWh	kWh
06:00	07:00	10	100	100
07:00	08:00	10	100	100
08:00	09:00	10	100	100
09:00	10:00	10	100	100
10:00	11:00	10	100	100
11:00	12:00	10	100	100
12:00	13:00	10	100	100
13:00	14:00	10	100	100
14:00	15:00	10	100	100
15:00	16:00	10	100	100
16:00	17:00	10	200	0
17:00	18:00	10	100	100
18:00	19:00	10	200	0
19:00	20:00	10	0	0
20:00	21:00	10	300	100
21:00	22:00	10	200	0
22:00	23:00	10	200	0
23:00	00:00	10	200	0
00:00	01:00	10	200	0
01:00	02:00	10	200	0
02:00	03:00	10	200	0
03:00	04:00	10	200	0
04:00	05:00	10	200	0
05:00	06:00	10	200	0
	TOTAL	240	3600	1200



8.1.2 Example: Schedule submission with the BIO

	A	В	С
1	NOMINT	DTM (date)	15.08.2013
2		TS (priority)	
3	NAD (internal shipper)		[EIC-Code BG]
4		C (location)	[Location/Pool]
5	NAD (extern	(reference)	[EIC-Code BG]
7		(direction)	Z02
8	201	Version	1
9	NOMR	ES-Revision	
10		Comments	
11			
12			
14			
15	checksum	kWh	24000
16			5.0575.
17	FROM	то	kWh
18	06:00	07:00	1000
19	07:00	08:00	1000
20	08:00	09:00	1000
21	09:00	10:00	1000
22	10:00	11:00	1000
23	11:00	12:00	1000
24	12:00	13:00	1000
25	13:00	14:00	1000
26	14:00	15:00	1000
27	15:00	16:00	1000
28	16:00	17:00	1000
29	17:00	18:00	1000
30	18:00	19:00	1000
31	19:00	20:00	1000
32	20:00	21:00	1000
33	21:00	22:00	1000
34	22:00	23:00	1000
35	23:00	00:00	1000
36	00:00	01:00	1000
37	01:00	02:00	1000
38	02:00	03:00	1000
39	03:00	04:00	1000
40	04:00	05:00	1000
41	05:00	06:00	1000
42	A	TOTAL	24000



8.1.3 Example: ALOCAT by the DAM

	Α	В	С	D
1	ALOCAT	DTM (date)	15.08.2013	15.08.2013
2 3 4 5	NAD (internal shipper) LOC (location)		[EIC-Code BG] [EIC-Code Aggregationspunkt SB]	[EIC-Code BG] [EIC-Code Aggregationspunkt TB]
6 7 8 9		(reference) Y (direction) Version	Z03 1	Z03 1
10 11 12 13 14	Comments			
15	checksum	kWh	3600	240
16				
17	FROM	TO	kWh	kWh
18	06:00	07:00	100	10
19	07:00	08:00	100	10
20	08:00	09:00	100	10
21	09:00	10:00	100	10
22	10:00	11:00	100	10
23	11:00	12:00	100	10
24	12:00	13:00	100	10
25	13:00	14:00	100	10
26	14:00	15:00	100	10
27	15:00	16:00	100	10
28	16:00	17:00	200	10
29	17:00	18:00	100	10
30	18:00	19:00	200	10
31	19:00	20:00	0	10
32	20:00	21:00	300	10
33	21:00	22:00	200	10
34	22:00	23:00	200	10
35	23:00	00:00	200	10
36	00:00	01:00	200	10
37	01:00	02:00	200	10
38	02:00	03:00	200	10
39	03:00	04:00	200	10
40	04:00	05:00	200	10
41	05:00	06:00	200	10
42		TOTAL	3600	240



8.1.4 Example: IMBNOT (imbalance notice)

STS (reconcilitation status) NAD (internal shipper) EIC-Code BG) [EIC-Code BG] [EIC-	IMBNOT_IN	DTM (date)	15.08.2013	15.08.2013	15.08.2013	15.08.2013
Checksum KWh 2000 1000 2700 1700 1700	STS (recond	ciliation status)				
RFF (reference) QTY (direction) Version						
Checksum KWh 2000 1000 2700 1700		LOC (location)	[EIC-Code MG T&V]	[EIC-Code MG T&V]	[EIC-Code MG T&V]	[EIC-Code MG T&V]
Checksum KWh 2000 1000 2700 1700	_		##B ## # NOT ONG	IMPALANCE CUCET	ENTEN (E)4T
Checksum KWh 2000 1000 2700 1700						
Checksum kWh 2000 1000 2700 1700						
Checksum kWh 2000 1000 2700 1700		VCISION		'	'	'
FROM TO kWh kWh <th></th> <th>Comments</th> <th></th> <th></th> <th></th> <th></th>		Comments				
FROM TO kWh kWh kWh kWh 06:00 07:00 1000 0 1500 500 07:00 08:00 1000 0 1000 0 1200 200 200 08:00 09:00 0 0 0 0 0 0 0 0 0						
FROM TO kWh kWh <th></th> <th></th> <th></th> <th></th> <th></th> <th></th>						
FROM TO kWh kWh kWh kWh 06:00 07:00 1000 0 1500 500 07:00 08:00 1000 0 1000 0 1200 200 200 08:00 09:00 0 0 0 0 0 0 0 0 0	chacksum	k\N/h	2000	1000	2700	1700
06:00 07:00 1000 0 1500 500 07:00 08:00 1000 0 1200 200 08:00 09:00 0 1000 0 1000 0 1000 09:00 10:00 0 0 0 0 0 0 10:00 11:00 0	CHECKSUIII	LAAII	2000	1000	2100	1700
06:00 07:00 1000 0 1500 500 07:00 08:00 1000 0 1200 200 08:00 09:00 0 1000 0 1000 0 1000 09:00 10:00 0 0 0 0 0 0 10:00 11:00 0	EDOM	TO	IdM/b	IdAlla	Is\Alla	Is/A/In
07:00 08:00 1000 0 1200 200 08:00 09:00 0 1000 0 1000 0 1000 09:00 10:00 0						
08:00 09:00 0 1000 0 1000 0 1000 0 1000 0						
09:00 10:00 0						
10:00 11:00 0						
11:00 12:00 0						
12:00 13:00 0						
13:00 14:00 0						
14:00 15:00 0						
15:00 16:00 0						
16:00 17:00 0						
17:00 18:00 0						
18:00 19:00 0				-		-
19:00 20:00 0						
20:00 21:00 0						
21:00 22:00 0			-			-
22:00 23:00 0						-
23:00 00:00 0						-
00:00 01:00 0						
01:00 02:00 0						
02:00 03:00 0						
03:00 04:00 0						-
04:00 05:00 0 0 0 0 05:00 06:00 0 0 0 0						
05:00 06:00 0 0 0						
ΤΩΤΔ 2000 1000 2700 4700	00.00	TOTAL	2000	1000	2700	1700



8.2 List of abbreviations

ABBREVIATION	DESCRIPTION
AS/2	Applicability Statement 2
BG	balance group
BG-G	balance group in the German market area NCG
BIO	producer of biogenic gas
BRP	balance responsible party
BRP-G	balance responsible party in the German market area NCG
СВР	common business practice
CE(S)T	Central European (summer) time
CSA	clearing and settlement agent
DA	distribution area
DAM	distribution area manager
DSO	distribution system operator
EASEE-gas	European Association for the Streamlining of Energy Exchange (Gas)
EDIG@S	electronic data interchange (gas)
EIC	energy identification code
GTC	general terms and conditions
KISS-A	Keep It Short and Simple (Austria)
LM	load meter
MA	market area
MIG	message implementation guideline
NCG	Net Connect Germany
ОВА	operational balancing account
S/MIME	secure/multipurpose internet mail extensions
sFTP	secure file transfer protocol
SLP	standard load profile
SMTP	simple mail transfer protocol
SO	system operator (includes, inter alia, DAM, BIO)
T&V	Tyrol and Vorarlberg
VTP	virtual trading point